AC 2012-4769: APPLICATIONS FOR SUPPORTING COLLABORATION IN THE CLASSROOM

Dr. Edward F. Gehringer, North Carolina State University

Ed Gehringer is an Associate Professor in the departments of Computer Science and Electrical & Computer Engineering at North Carolina State University. He received his Ph.D. from Purdue University and has also taught at Carnegie Mellon University and Monash University in Australia. His research interests lie mainly in computer-supported cooperative learning.

Applications for Supporting Collaboration in the Classroom

Abstract

In recent years, many applications have become available for supporting collaboration between students in a course. This presentation offers an overview of several of them, so that new engineering educators can judge which they might be interested in adopting. All of the tools discussed are free for instructors and their students, at least at the entry level. We first discuss applications (Twitter and Live Question) for sharing questions and answers among students and between instructor and students during a class. For out-of-class questions, the social-networking application **Piazza** is powerful and easy to use. **PollEverywhere** and **ChimeIn** are two applications that let the instructor send questions to the students and automatically record and check their answers. Google forms provide some of the same functionality for free and without the need to install software on a server. Google forms can also be used to survey students. SALG is a specialized survey program to assess how much students have learned. For taking graphical feedback from students on tablet computers during class, Classroom Presenter and Ubiquitous Presenter are two open-source tools. The most widely used peer-review application is Calibrated Peer **Review**. Expertize is a peer-review system that incorporates functionality for topic selection and team formation by students. Wikis are a well known collaborative space, which can be used by students to write reports and other documents cooperatively. Google docs serve much the same function, allowing more flexibility but less uniformity in formatting. More powerful features are available through Google sites, which allow the instructor to set up templates to track student progress, including the time that they have spent on the project. CATME/Team Maker is a tool for creating teams based on student schedules or other criteria, and collecting feedback from team members on the contributions of their partners.

1. Introduction

Over the last 20 years, there has been a movement to adopt collaborative learning in engineering classes, based upon the results of studies that show it is decidedly more effective in promoting student learning. This trend has been coincident with the rise of the World-Wide Web, and the increasing computerization of our classrooms. Today's new engineering faculty can expect to teach in classrooms that have data projectors and wireless access. This has allowed students to communicate with the instructor and with each other in ways that would've been impossible in earlier years.

All of the applications covered in this paper are free to use, though a very few of them charge for large classes or extra functionality. Most of them are intended for use in the classroom. However, some of them are useful for homework done collaboratively. Explicitly excluded are learning management systems (LMSs), formerly called course management systems. These are systems such as Blackboard, Moodle, Desire2Learn, Sakai, etc., that provide a suite of tools for managing a class. The individual instructor rarely has a choice of which LMS to use, and comparing their features would require a much deeper analysis than is possible in a paper of this size. However, any of these applications can be

Proceedings of the 2012 American Society for Engineering Education Annual Conference & Exposition Copyright © 2012, American Society for Engineering Education

used with an LMS; one simply needs to link from the LMS class to the external application.

2. Backchannel applications

In a large class, students have less opportunity to ask questions—both because more students compete for a limited amount of time devoted to questions, and because they are often reluctant to speak up to a large audience. It's possible to use <u>Twitter to encourage</u> <u>interaction</u> in the classroom. Students can tweet answers to questions, or even comments during a lecture. Other students can answer them, and the instructor can monitor the Twitter channel to get a pulse for the class.

While some instructors have used Twitter effectively in a classroom, it can be a distraction. If used for instructor-student interaction, it requires the instructor to "multitask," watching the Twitter feed while speaking. Even if the instructor pauses, for example, while students

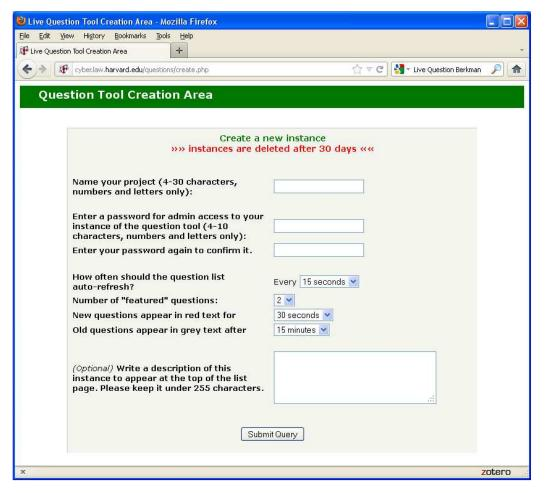


Figure 1. Creating a course using the Live Question tool

Proceedings of the 2012 American Society for Engineering Education Annual Conference & Exposition Copyright © 2012, American Society for Engineering Education

🕹 Live Question Tool - Mozilla Firefox	
Elle Edit View History Bookmarks Tools Help	
Elive Question Tool	÷
Cyber.law.harvard.edu/questions/ASEEAnnual	☆ マ C 🛃 - Google 🔎 🏫
Live Question Tool: ASEEAnnual	
Elve Question Tool. ASEEAnnual	
Admin	Interface
Unhide all questions :: De	lete this instance :: Logout
An example class for	the ASEE presentation
Post a question :: Choose a differer	nt instance :: Archived questions :: 🔟
Active	Questions
3 Will this be on the test?	Joe College: Could your class use a backchannel?
votes 11:44 pm EDT, 15 Mar :: <u>Reply :: Hide :: Modify</u>	Clark Kent: Yeah!
	11:42 pm EDT, 15 Mar :: <u>Reply</u> :: <u>Hide</u> :: <u>Modify</u>
Most Recently SL	Ibmitted Questions
the system: Welcome to the live question tool. Feel	
g free to post questions. Vote by clicking on the votes box.	
11:41 pm EDT, 15 Mar :: Reply :: Hide :: Modify	
Create a new instance	::: <u>Question Tool Credits</u>
x	zotero

Figure 2. Live Question in operation

do an in-class exercise, it's quite difficult to determine what has been happening, as the instructor must scroll back through the Twitter channel and read it sequentially.

<u>Live Question</u> (Figures 1 and 2) is an application that allows students to post short comments, as they would with Twitter. It also allows other class members to vote on those questions, with the most frequently voted-for questions rising to the top. This makes it easy for the instructor to get the pulse of the class at a glance. Right underneath the most popular questions are shown the most recent questions. It's easy to create an instance of Live Question for a class (see Figure 1). However, there are some limitations:

- 1. A Live Question class lasts only 30 days, so multiple classes must be created to span a semester. Questions posted early in the semester are not even visible when the semester ends.
- 2. When used over multiple class days, the most popular comments from the previous day remain at the top of the display unless manually deleted. This means that maintenance is needed after each class session.
- 3. Even though one can tell at a glance which questions are most popular, it is awkward to keep switching back and forth between the Live Question screen and the rest of the class presentation. This means that for effective use, the instructor should have two screens to look at—e.g., a laptop in addition to the classroom computer.

One of our respondents recommended <u>CoverItLive</u> as a backchannel application for class. Unlike Live Question, it shows posts in strictly chronological order. But students can post pictures, Web pages, or videos during class. The instructor may open polls, and have any number of polls active at a time. A dashboard displays results of active polls on a rotating basis. It is easy to create impromptu polls on the spot. CoverItLive is a commercial application, but it is free for up to 25 users.

2. Social-networking applications for posing questions

Twitter and Live Question can be considered to be social-networking applications, because their purpose is to take posted comments and "push" them out to a wider audience. This functionality is also useful outside of class. Students should be able to answer each other's questions on what is required in a homework assignment, for example. In many LMSs, message boards provide this kind of functionality. However, the <u>Piazza</u> application takes it to a new level.

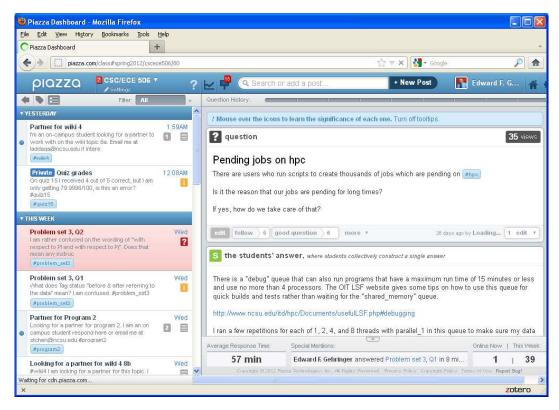


Figure 3. Piazza, showing how students can answer students' questions

1. Students can pose questions (i) anonymously if they wish, or (ii) semi-anonymously, so their identity is only visible to the instructor, not to their classmates. This allows students to ask questions without fear of them being seen as "stupid." Students may also (iii) choose to reveal their identity when they post.

Proceedings of the 2012 American Society for Engineering Education Annual Conference & Exposition Copyright © 2012, American Society for Engineering Education

- 2. A student can answer another student's question, and if the answer is right, the instructor can endorse the answer. Or, if the answer is not quite correct or complete, the instructor can edit the student's answer before saving it for the rest of the class to see.
- 3. Questions can be tagged by topic, assignment, etc., and searches can be performed based on these tags.
- 4. Equations can be inserted in questions or answers using TeX source code.
- 5. One question thread can be linked to another thread, using @ + the thread number, e.g., @101. This means that instead of answering a question for the second time, an instructor can simply link to the previous answer.
- 6. The system keeps a running average of the response times to questions, which serves as a metric for the effectiveness of the staff and students in responding to student questions. Average response times of 20–30 minutes are common.

In our instructor survey, Piazza was cited most frequently for adding value to a class.

3. Classroom response applications

The applications mentioned so far deal mainly with handling student-to-instructor questions or comments. The flip side of the coin are applications that allow the instructor to ask questions of students during class, i.e., classroom response applications, which emulate classroom response devices ("clickers"). Clickers, of course, are not free because they are specialized hardware. But several applications can be used to accomplish the same purpose using hardware that students already own.

<u>PollEverywhere</u> is an application that allows the presenter's questions to be responded to by SMS text messaging, Twitter, or via a Web browser. It is free for classes of up to 40 students, unless the instructor wants to identify the results by person. So, one could take polls for free, but not give credit for answers except with a paid account.

Similar to PollEverywhere is ChimeIn from the University of Minnesota. It

- 1. grants access (only) to students who are registered for the course;
- 2. allows the instructor pose questions that are answered anonymously, as well as questions for which students are accountable;
- 3. allows the instructor to "open" questions to student responses at appropriate times during class;
- 4. allows students to text answers to a specific phone number (students' identities are recognized via phone numbers that have been registered in the system);
- 5. determines which student answers are correct, and gives them credit for them;

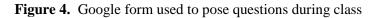
Proceedings of the 2012 American Society for Engineering Education Annual Conference & Exposition Copyright © 2012, American Society for Engineering Education

- 6. allows students to change their answers, perhaps as a result of discussion with their neighbors, and displaying a tally of students' *current* answers; and
- 7. updates a graph showing responses in real time as answers come in.

ChimeIn is available for <u>download</u> and installation at other sites. However, some customization will be necessary to get it to work with your campus authentication system. This is a task that is best left to IT staff.

<u>Google forms</u> and spreadsheets provide much of the same functionality [1] for free, and without the need to install software on a server. The instructor poses questions in a Google form and makes the URL available to the students, who can answer it on their laptop or smartphone. Figure 4 shows an example of a Google form that contains several related

100 CONTRACTOR 100	pes in matrix multiplication - Mozilla Firefox	
le <u>E</u> dit <u>V</u> iew	Linear Contraction of	
Variable scopes	in matrix multiplication	
🕂 🔶 🔁 ge	oogle.com https://docs.google.com/a/ncsu.edu/spreadsheet/viewform?formkey 🏫 🔻 C 🛛 🚼 - Google	<i>P</i> 1
	Variable scopes in matrix multiplication	
	Assuming parallel tasks are determined as below, tell which variables are read-only, read-write non-conflicting, and read/write conflicting.	
	Your username (efg@ncsu.edu) will be recorded when you submit this form. Not efg? Sign out	
	Partner ID (if any)	
	Unity ID, NOT student number	
	Parallel tasks are iterations of which loop?	
	for k 💉	
	Which variables are read-only?	
	Which variables are read-write non-conflicting?	
	Which variables are read-write conflicting?	
	Which variables are read-write conflicting:	
	Which variables should be declared as shared?	
	Which variables should be declared as private?	
	Which variables, if any, need to be protected by a critical section?	
	Send me a copy of my responses.	



Proceedings of the 2012 American Society for Engineering Education Annual Conference & Exposition Copyright © 2012, American Society for Engineering Education

questions about a parallel program. Figure 5 shows the resulting spreadsheet, which the instructor can peruse and share with the class. We are currently developing a <u>free</u> <u>application</u> to automatically grade multiple-choice or fill-in-the-blank responses, display a real-time graph of student answers, and keep track of students' answers on forms submitted throughout a semester.

ile	Edit ⊻iew History	Bookmarks Tools	Help						
Var	riable scopes in matrix	multiplication	+						
+	google.com	https://docs.google	.com/a/ncsu.edu/sprea	dsheet/ccc?key=0Amh	ngbS44A991dFJoSURE	cG15c2dj 🏠 🔻 C	🚼 - Google	P	1
ail	Calendar Docum	ente Sites Groun	s Contacts More	201				efg@ncsu.edu +	
an	ouchou Docum	cina ones oroqu	is connucts more					eig@nesa.edd +	
	Variable scop	es in matrix m	ultiplication						
	12		Data Tools Form		ist edit was made 31	1 doue cae bu efa		븛 Share	
	File Eult View	insen Format	Data IOUIS FUIT	T(40) ⊟eip La	ist Buit was made 5	r days ago by eig			
	ē ∽ ~ ≦ ·	\$ % 123 *	10pt ‡ 🛛 🖪 Alec	<u>A</u> • <u>M</u> • <u>H</u> •	≣ • (89) • ≣ Σ	· [bi] 🔻			
	A	D D	E	F	G	н	1	J	
1	Timestamp	Parallel tasks are iterations of which loop?	Which variables are read-only?	Which variables are read-write non-conflicting?	Which variables are read-write conflicting?	Which variables should be declared as shared?	Which variables should be declared as private?	Which variables, if any, need to be protected by a critical section?	
10	1/30/2012				k				
11	10:22:42		n, i, j, a, b	C	к	n, i, j, a, b, c	ĸ	C	
	10:22:48	for k	a,b,i,j,n		c,k	a,b,i,j,n	c,k		
12	1/30/2012 10:22:58				1.		1.		
13	1/30/2012		n, i, j, a, b	C	k	a, b, c, i, j, n	k		
	10:23:25		i,j,A,B	С	k	rest	k		
14	1/30/2012 10:23:25		i,j,n,a,b	c,	k,	i,j,n,a,b,c,k	k		
15	1/30/2012 10:23:27		ABnij	k	c	ABnijk	c		
16	1/30/2012 10:23:27		n,a,b,i,j		k,c	a,b,c,i,j,n	k		
17	1/30/2012		a,b,i,j,n		c,k	a,b,i,j,n	c,k	c	
	<		ate pape		why	and the first of	- viv		0
	127011								2

Figure 5. Spreadsheet produced by filling out the Google form

Google forms have these limitations, compared to ChimeIn:

- 1. It is not currently possible to answer questions via SMS texting.
- 2. If your campus has configured Google Apps for Education, then you can determine the identity of respondents, but otherwise, there is no way to tell automatically who has sent a specific answer. Of course, you can *ask* students to fill in their name on the form, but nothing prevents them from filling in the name of another student.
- 3. As with ChimeIn and PollEverywhere, you can display graphs for a multiple-choice question that show how many students have chosen each answer. However, unlike these systems, the graphs do not update as students enter or change their answers. You can manually refresh them to show updates, but, instead of changing their previous answers, students may have instead submitted new answers (by filling out another copy of the blank form), and in this case, both new and old answers are counted in the graph.

Proceedings of the 2012 American Society for Engineering Education Annual Conference & Exposition Copyright © 2012, American Society for Engineering Education

4. Taking surveys

Google forms can also be used to survey students in a class [2]. One can use them to survey students anonymously, but there is no way to stop a student from submitting more than one response. Focused surveys are provided by the NSF-funded <u>SALG</u> (Student Assessment of Their Learning Gains) application. As stated on its Web site, "The SALG instrument focuses exclusively on the degree to which a course has enabled student learning. In particular, the SALG asks students to assess and report on their own learning, and on the degree to which specific aspects of the course have contributed to that learning." It has a wizard that makes it easy for an instructor to set up a new survey, or reuse a survey created by another instructor. The "basic survey" for lecture-based classes is shown in Figure 6.

ALG - Student Assessment of their Learnin +						
www.salgsite.org/wizard			☆▼	୯ 🚼	+ Google	P
our understanding of class content						
1. As a result of your work in this class, what GAINS DID YOU MAKE in your UNDERSTANDING of each of the following?	no gains	a little gain	moderate gain	good gain	great gain	not applicable
1.1 The main concepts explored in this class	0	0	0	0	0	0
1.2 The relationships between the main concepts	0	0	0	0	0	0
1.3 The following concepts that have been explored in this class	no gains	a little gain	moderate gain	good gain	great gain	not applicable
1.3.1 (Concept 1) [Fill in]	0	0	0	0	0	0
1.3.2 (Concept 2) [Fill in]	0	0	0	0	0	0
1.4 How ideas from this class relate to ideas encountered in other classes within this subject area	0	0	0	0	0	0
1.5 Please comment on HOW YOUR UNDERSTANDING OF THE SUBJECT HAS CHANGED as a result of this class.						
icreases in your skills						
2. As a result of your work in this class, what GAINS DID YOU MAKE in the following SKILLS?	no gains	a little gain	moderate gain	good gain	great gain	not applicable
2.1 Finding articles relevant to a particular problem in professional journals or elsewhere	0	0	0	0	0	0
2.2 Critically reading articles about issues raised in class	0	0	0	0	0	0
2.3 Identifying patterns in data	0	0	0	0	0	0
2.4 Recognizing a sound argument and appropriate use of evidence	0	0	0	0	0	0

Figure 6. A basic SALG survey

Proceedings of the 2012 American Society for Engineering Education Annual Conference & Exposition Copyright © 2012, American Society for Engineering Education

5. Feedback using tablet computers

If your students have tablet computers, you may want to pose questions that are answered with a diagram, or annotation of a diagram you have given them. Two widely used systems will allow you to do this. <u>DyKnow</u> is a commercial application, while <u>Classroom Presenter</u>, and its derivative, <u>Ubiquitous Presenter</u>, are open-source applications. Classroom Presenter allows students and instructors to send graphical content back and forth to each other. Students can use digital ink to write on slides, for example, and send them back. Ubiquitous Presenter has the same functionality, but is Web based. DyKnow seems to have better ability to manage interaction between students, and between student and instructor [3].

6. Peer review

Students learn by assessing other students' work, and they can also learn from other students' assessments of their work. Thus, peer review has been common in classrooms for the last 40 years. In the last 15 years, online applications have been available to present students' work to each other for blind review. The most widely used peer-review application in engineering is <u>Calibrated Peer Review</u> (Figure 7), It boasts thousands of pre-written rubrics and assignments in almost any academic field, which can be adapted to suit the needs of most instructors.

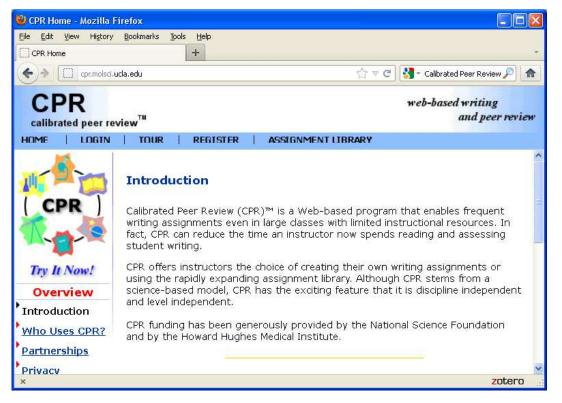


Figure 7. Calibrated Peer Review

Proceedings of the 2012 American Society for Engineering Education Annual Conference & Exposition Copyright © 2012, American Society for Engineering Education

The author's own Expertiza [4, 5] system allows students to review projects by student *teams*, and also allows students or teams to sign up to work on particular topics. It is suitable when a class is dividing up a large topic (say, writing a "textbook" on all the material covered during a semester), with each team working on a piece of that topic. It also has social-networking features that allow students to suggest resources to teams working on other topics. The students can get credit for making good suggestions.

	/lew History Bookmarks Tools Help					
an_op_a					Google	0
2 1	expertiza.ncsu.edu/sign_up_sheet/add_signup_topics/497			17 v G	Sa . Coodia	p
					20.00	111000111110001012
Ex	pertiza					111600111116001000 1111600111116001000
Reusabl	le learning objects through peer review					Expertiza
ome	Manage Survey Deployments Assignments	Course Evaluati	on Profile	Contact L	lŝ	
lome						
						User: efg
Sig	nup sheet for Wiki tex	TDOOK	A ass	ignmo	ent	
Торіс		Max	Current	Choosers		
#	Topic name(s)	choosers		on waitlist	Actions	
1a	Comparisons between supercomputers	3	3	0	×	
1b	Does Moore's Law still hold?	3	2	0	×	
1c	MISD architectures.	3	3	0	×	
Za	SAS programming on distributed-memory machines.	3	2	0	×	
2b	Data parallelism in GPUs.	3	3	0	×	
1d	Chapter 1 update	2	2	0	×	
6a	Sectored and victim caches	2	2	0	×	
За	Patterns of parallel programming	3	3	0	×	
3b	MapReduce	3	2	0	×	
	Automatic parallelism and its limitations	3	0	0	×	
4a	The limits to speedup	3	1	0	×	
4a 4b	The minute of the total p	10	1	0	×	
2020	Other linked data structures	3	11			

Figure 8. A signup sheet in Expertiza

While Calibrated Peer Review has much more complete support for peer review of writing, it doesn't have a way for students to sign up for topics, form teams, or rate other members of their team. Expertize is the only application that we know of with all of these facilities.

7. Collaborative spaces

When multiple students work on a single document, it's useful to use a document that allows "editing in place," so students don't each have to have their own copy, with the danger of copies getting out of date. A wiki can fill that need nicely. So can <u>Google sites</u>, which include revision histories and can be set up to notify the instructor when students edit content. The instructor can see who is working on the project, and what they have

Proceedings of the 2012 American Society for Engineering Education Annual Conference & Exposition Copyright © 2012, American Society for Engineering Education

completed. A time tracker shows how much time students have spent on the project.

The fact that wikis, Google docs, and Google sites allow editing in place can be used to good advantage in working remotely. Students in different locations can work on the same document at the same time, talking via Skype or IM. They can immediately see each other's changes. Alternatively, they can use remote desktop software, such as <u>VNC</u>, to work on *any* document (even wordprocessor or code files) at the same time, sharing control of keyboard and mouse. This is great for distance-ed courses, since it allows remote students to work in teams almost as conveniently as on-campus students.

e) (CATM	E Pr	oject	t - Co	ntributing to the Team's Work - Mozilla Firefox
Eile	Edi	t ⊻i	iew	Histor	
63	CATM	E Proj	ect - (Iontrib	uting to the Team's +
+)>	¢	atr	ne.org	https://www.catme.org/login/survey_take 🏫 🛡 🤁 🚷 🖌 Google 🔎 🏫
1				C	Peer Evaluation
		in Ai	ibu nders v Co	son	to the Team's Work Contribution (3 of 8) Interaction
		war			ckinson
				Alic	e Jones
2		_			Description of Rating
1	0	0	0	0	 Does more or higher-quality work than expected. Makes important contributions that improve the team's work. Helps teammates who are having difficulty completing their work.
	0	0	0	0	Demonstrates behaviors described immediately above and below.
	0	0	0	0	 Completes a fair share of the team's work with acceptable quality. Keeps commitments and completes assignments on time. Helps teammates who are having difficulty when it is easy or important.
	0	0	0	0	Demonstrates behaviors described immediately above and below.
	0	0	0	0	 Does not do a fair share of the team's work. Delivers sloppy or incomplete work Misses deadlines. Is late, unprepared, or absent for team meetings. Does not assist teammates. Quits if the work becomes difficult.
< ×					zotero
~	_		_	_	20010

Figure 9. A sample CATME question

Proceedings of the 2012 American Society for Engineering Education Annual Conference & Exposition Copyright © 2012, American Society for Engineering Education

8. Managing teams

Collaborative learning usually means that students work in teams, whether in class or on homework. Sometimes instructors are reluctant to assign team projects, fearing that one team member will do all the work, and the others will share equally in the credit. This concern can be addressed by having team members assess each other's contributions periodically throughout the semester. The NSF-funded <u>CATME</u> application provides a detailed, configurable survey (one screen is shown in Figure 9) that can be administered to a class any number of times.

A related issue is how to form teams so that students can work effectively with each other. This means forming teams whose members have compatible schedules, allowing them to meet several times during the week for an extended period of time. The Team Maker application, a companion program to CATME, provides this functionality. Student submit data on their schedule through a survey, and the system uses it to make up teams. Team Maker can also be set up to take into account other information, such as demographics or GPA, in assigning teams. It can be set to keep the same teams for different assignments, or scramble them.

9. Summary

This paper has presented a wide array of tools that you can use in your classroom to get students working together. Table 1 lists them. Some of them (e.g., Live Question, Piazza,

		Resp	onse de	Est.	Lit.	
Purpose	Application	Lap- top	Tab- let	SMS	time to learn	cita- tions*
	Twitter	\checkmark			+	++
Backchannel	Live Question				+	+
	Cover It Live	\checkmark			++	
Msg. board/soc.network	Piazza				+	
	PollEverywhere				++	+
	ChimeIn				++	+
Classroom response	Google forms				+	+
	Classroom Presenter				+++	+++
	DyKnow				+++	+++
Summer	SALG				+	+++
Survey	CATME/Team Maker				++	+++
Peer review	Calibrated Peer Review	\checkmark			+++	+++
reel leview	Expertiza	\checkmark			+++	+

Table 1. Comparison of applications mentioned in this paper

*"Lit citations" is the rough number of articles from Google Scholar that mention this particular tool for classroom use. "+" means a dozen or two, while "+++" means hundreds. In some cases, e.g., Piazza, it is very difficult to tell, because the application name is a term that is widely used in other contexts.

SALG) require almost no preparation. CATME/Team Maker has a fairly short learning curve. The classroom response systems, on the other hand, require considerable time to

Proceedings of the 2012 American Society for Engineering Education Annual Conference & Exposition Copyright © 2012, American Society for Engineering Education install and/or configure. In either case, a little effort on your part can pay off in a better learning environment for your students.

Bibliography

[1] Gehringer, E. F., "Teaching interactively with Google docs," ASEE Annual Conference and Exposition, American Society for Engineering Education, Louisville, KY, June 20–23, 2010, paper #2010-1153.

[2] Edward F. Gehringer, "Daily course evaluation with Google forms," ASEE Annual Conference and Exposition, American Society for Engineering Education, Louisville, KY, June 20–23, 2010, paper #2010-1151.

[3] Steven Lindell, "Real-time collaboration tools for digital ink," *Journal of Computing Sciences in Colleges* 25:3, January 2010.

[4] Edward F. Gehringer, "Expertiza: information management for collaborative learning," in *Monitoring and Assessment in Online Collaborative Environments: Emergent Computational Technologies for E-Learning Support*, A. A. Juan Perez [ed.], IGI Global Press, 2009.

[5] Edward F. Gehringer, Luke M. Ehresman, Susan G. Conger, and Prasad A. Wagle, "Reusable learning objects through peer review: The Expertiza approach," *Innovate—Journal of Online Education* 3:6 (August/September 2007).