

The Embedded Development Tools You Did Not Have When Growing Up

Dr. Antonio Francisco Mondragon, Rochester Institute of Technology (CAST)

Antonio F. Mondragon-Torres received the B.Sc. degree with honors from Universidad Iberoamericana, Mexico City, Mexico, the M.Sc. degree from Universidad Nacional Autónoma de Mexico, Mexico City, Mexico, and the Ph.D. degree (as a Fullbright-CONACYT scholarship recipient) from Texas A&M University, College Station; all degrees in Electrical Engineering in 1990, 1996, and 2002, respectively. From 1988 to 1995, he worked in a telecommunications company TVSCOM, Mexico City, Mexico, designing teletext products, first as a Design Engineer and later as a Design Manager. In 1995, he joined the Mechanical and Electrical Department, Universidad Iberoamericana as an Associate Professor. From 2002 through 2008 he was with the DSPS R&D Center's Mobile Wireless Communications Technology branch, Texas Instruments Dallas, TX and in 2008 he moved to the nanoMeter Analog Integration Wireless branch where he worked as Analog IP verification technical lead. In 2009 he worked for Intel Guadalajara, Design Center in Mexico as Front-End/Back-End technical lead. In 2009 he joined the Electrical, Computer and Telecommunications Engineering Technology Department at the Rochester Institute of technology where he currently is a tenured track assistant professor. His research interests are analog and digital integrated circuit implementation of communications systems, and System-on-a-Chip methodologies.

Dr. Adriana Becker-Gomez, Rochester Institute of Technology (KGCOE)

Adriana Becker-Gómez was born in Mexico City, Mexico. She received the B.S.E.E. degree from Universidad Iberoamericana, Mexico. She obtained the M.S. degree in Electrical Engineering from Texas A&M University, College Station, and her Ph.D. in Electrical Engineering from the University of Texas at Dallas. In 1992 she was a Lecturer and a Teaching Assistant at Universidad Iberoamericana. In 1990 she worked as a Research and Development Engineer and Project Leader for the Automotive Industry in the area of Embedded and Software Systems. She also worked as an Assistant to the Dean of the Graduate Studies of Engineering Division at Universidad Nacional Autonoma de Mexico, Mexico in 1995. In 2000 she was a grader at Texas A&M University. In 2001 she interned in the Preamp R&D SP Group at Texas Instruments, Dallas, TX, and at Intersil Corporation, Dallas / Milpitas, as a Design Engineer, in the High Performance Analog Group in 2005. She worked at Intersil as a Senior Design Engineer in the Analog and Mixed Signal-Data Converters Group. In 2009 she joined Rochester Institute of Technology in Rochester, New York as an adjunct professor in ECT-ET Department. Currently she works as a lecturer in the Kate Gleason College of Engineering in the Computer Engineer Department. Her research interests are in the Design of Low Power Analog and Mixed Signal circuits, Data Converters, Sensors, Embedded Systems and Signal Processing.

Mr. Carmen A Bovalino III, Rochester Institute of Technology, Student

Carmen Bovalino is currently a fourth year Computer Engineering Technology student at Rochester Institute of Technology in Rochester, New York. He is a Dean's List student as well as in the Honors Program at RIT. His passion lies within software and embedded systems. Carmen is constantly coming up with new embedded side projects and keeping up to date on the newest technologies. He has been designing circuits and building prototypes since he was nine years old. His first software program was written when he was fifteen and has been selling worldwide ever since. Carmen is also very passionate about intelligent lighting and has been a Lighting Designer for eleven years. He has been the LD for countless productions ranging from theater to national rock concerts. Carmen has worked for Synaptics Incorporated and Toyota Motor Engineering & Manufacturing so far and cannot wait to start a career in embedded systems! He can be contacted at cab2753@rit.edu.

Michael B Jones, RIT

Michael is a Mechanical Engineering Technology student in his fifth year at the Rochester Institute of Technology.



Mr. Derrick Brazil, Rochester Institute of Technology

Derrick Brazil is a 5th Year student in the Computer Engineering Technology program at Rochester Institute of Technology. He has been consistently working full-time and attending school as an evening student. Derrick has worked as an Engineer for General Electric for almost 10 years developing, testing and maintaining digital electronics . He enjoys developing Embedded Systems and honing his skills in computer engineering.

Michael R Caldwell, Graduate Student Rochester Institute of Technology Mr. sajin george, RIT

Sajin George is doing his masters in Electrical Engineering at Rochester Institute of Technology(RIT). Working with his uncle at his repair shop, sajin was introduced to electronics at a very young age. He perused his Bachelors is Electronics and Communication at Karunya University, India after which he worked at Thinklabs Technosoultions Pvt. Ltd. at Indian Institute of Technology Bombay, India. At Thinklabs he was involved in Training and Design of Robotic and Embedded platforms for education and Robotics. After a year at Thinklabs he joined RIT for his masters and is now working with Prof.

The Embedded Development Tools You Did Not Have When Growing Up

Abstract

In this paper we give a broad overview of the embedded tools that engineering technology students at the Rochester Institute of Technology (RIT) have been discovering and using for courses, laboratories, senior design and in their personal projects. By no means is this an extensive but a comprehensive list of embedded debugging tools used by students and faculty in our department. The important aspect is that in most of the cases, students have discovered these tools and integrated them into their toolboxes. Faculty and universities should also be on the lookout to integrate these tools into the curriculum by listening to students and their needs.

Introduction

A large number of current engineering and engineering technology instructors grew up in an era where embedded systems development was extremely expensive and inefficient. You were either working at a medium to large company which could afford tens of thousand dollars in equipment e.g. oscilloscopes, logic analyzers, emulators, compilers, assemblers, memory and microcontroller programmers or you had access to similar equipment available at the university. In the worst case you were in a small company where you were developing products and doing the best you could with very basic tools that did not allow thorough development or debugging.

Today's technology has changed and emulation and debugging capabilities are now embedded into embedded \$5 platforms (e.g. Texas Instruments (TI) Launchpad). Personal oscilloscopes, logic analyzers, protocol analyzers are now in the range of \$50-\$500, they can be used on a computer, tablet or smart phone. Students and institutions can now afford to have access to these embedded tools that were not available five years ago.

On the other hand, several years ago Radio Frequency (RF) design was considered a dark art. To be able to incorporate wireless communications in embedded systems typically added hundreds of dollars to the price tag of already expensive systems. Today the concept of Internet of Things (IoT) is an everyday task and if your embedded device does not have connectivity to the internet, smartphone or tablet it is in serious risk of not being adopted by consumers. The current plethora of applications and libraries available for embedded systems make it possible to have systems connected through a mesh of wired and wireless networks that display real time data and control devices through the internet. Most of the communications with RF technologies in embedded systems is by means of serial communication protocols.

The smartphone is becoming a development platform that students can use to interface and control devices. In the most recent IEEE spectrum the article "Generation Smartphone"⁹ gives us a glimpse of what students will be designing in the future and how the interconnected society will look. Tablets are headed the same way and we will see a really wide variety of devices controlled and interfaced to these. Several universities have already identified the need for students to have access to these types of embedded tools in order to reduce access to crowded labs or for homework assignments ^{4, 7}.

This paper presents some embedded tools that have already been integrated into the engineering technology program at RIT as well as some other tools that the students and faculty have discovered and are using to develop their projects and applications. Of course this is not a comprehensive list, but rather our personal exposure to these *embedded tools you as an educator did not have when you grew up*.

The work is going to be divided into several sections. The next section contains the common features that these tools have; there are some tools that have each end every one of these features, while others just have a subset. We will not provide a thorough cross matching of all these features and the reader is welcomed to find more information at the respective websites. We would also present a Q&A responded by students and faculty using these tools, each interviewee responds to a set of directed questions in an attempt to give a fair unbiased view of the embedded tool. In some cases personal comments are added to make the contribution more complete. It is important to denote that some of these tools have only being used by the interviewee and have not yet adopted to be integrated into courses. The interesting aspect is how students are bringing these tools to help them be more productive in the laboratory.

We first divide the embedded tool features into two large domains, Analog and Digital.

Analog

Analog embedded tools contain two mayor features, signal measurement and signal generation. In reality all signals are generated and measured using digital devices, but the sampling frequency allows performing analysis as if they were continuous signals.

Oscilloscope

The first instrument that will be described will be the oscilloscope. This is one of the basic measurement tools that are the foundation in the analysis of electronic systems and students are introduced to its use in their freshmen year. To have a portable oscilloscope is a great feature.

Function Generator

A function generator is the instrument that generates a series of periodic waveforms as well as it can have modulation capabilities or work as a random noise generator. Sometimes the function generators can be preloaded with designed signals which are commonly known as arbitrary waveform generator. To have one especially to be used as input to filters is really nice.

Power Supply

Modern embedded systems work with different voltages in order to save power. Traditional voltages are +5V and +3.3V, but there are some designs that could require negative voltages as well as supplementary positive voltages. In addition to be programmable in voltage, it should have current sourcing capabilities. If the embedded tool is powered by USB, then it is already limited to 500 mA, otherwise if the tool is powered externally more current can be provided. We would need more current to drive motors, LEDs, etc.

Reference Voltages

While a power supply can be used as a reference voltage, a power supply can be subject to ripple voltage due to constant current handling capabilities, as well as switching noise due to the

instantaneous current demand of digital systems. In addition a power supply may be sensitive to temperature. It is very common especially in systems that require Analog to Digital and Digital to Analog conversions (A/D and D/A) to use a bandgap reference voltage which is a very reliable temperature independent voltage reference. Again, this is a nice feature to have.

Number of channels

To measure analog signals from one to four channels are common, since the signals are relatively complex and high in bandwidth. Two channels is the standard on an oscilloscope.

Single or differential ended channels

An analog signal can be single ended which means that it carries a changing value on one wire while the other wire is used as reference. A differential signal has two signals of opposite values on each wire in addition to a reference wire. A differential signal is more immune to common noise since both signals are subtracted at the receiver. Since they had opposite signs the effect is to double the dynamic range of the signal while a common added noise affects both signals equally and after subtraction it is removed to a certain extent. Common electromechanical signal specifications are e.g. RS-232 (single ended); Inter Integrated Circuit (I2C) (single ended); Serial Peripheral Interface (SPI) (single ended); RS-422 and RS-485 (differential); USB (differential); Controller Area Network (CAN) (differential).

Digital

As mentioned previously, all the instruments analyzed in this paper are digital in nature, even if they perform analog functions. In difference to their analog counterparts, digital signals require multiple channels and traditionally are a multiple of bytes (e.g. 1, 2, 4, 8). Digital signals are have only two values thus no precision is required, just a threshold voltage, and in some cases hysteresis is required to make the signal more immune to noise.

Logic Analyzer

Digital signals have a meaning either by themselves or as a collection. In addition, the time relationship among all signals is a critical part of the analysis. This is where a large number of channels are very desirable. One of the most important characteristics of a logic analyzer is that trigger sequences can be programmed and the data before and after the event can be captured , decoded and displayed. Triggers can be as simple as a signal level or edge or as complex as represented by a finite state machine with a combination of values and edges. It is very common nowadays to use a logic analyzer to decode serial protocols; we will describe these in the next section.

Protocol Analyzer

Modern embedded systems are characterized by having available a large number of serial communication protocols some mentioned in the single ended/differential section such as I2C, SPI, and CAN. A common misconception is that RS-232 is a protocol, while it is an electromechanical specification that can carry asynchronous and synchronous communications. RS-232 specifies that the signals transmitted and received will be positive and negative; in this case if we connect an embedded tool to negative voltages it could be damaged.

The most common serial protocols used in embedded devices are e.g. Universal asynchronous receiver and transmitter (UART) that carries from 5 to 8 bits information plus optional parity.

The time required to transmit a byte of information can be 10 or 11 bauds (baud=symbol/second) depending on the number of stop bits, speeds of 115,200 bauds are common nowadays; I2C is very common and is based traditionally on a configuration with one master and multiple slaves. Most of the time the communication is within the printed circuit board (PCB). There can be up to 128 slaves (there are extensions to the protocol) and the transmission is carried over 8 bit quantities, the maximum speed is around 400Kbits/sec; SPI is based on a shift register architecture where data is pushed into the register serially to write and at the same time is pushed out of the shift register to read, if we just want to read we send bogus data and if we just want to write we discard the output data, speed is common in the 1Mbit/sec and 2Mbits/sec, it can be daisy chained to cascade multiple devices, but the most common configuration is to have a chip select for each SPI device, it is not required to have powers of two multiple of bytes; CAN is very common in the automotive industry and surprisingly very popular with students who want to mess with their cars, it is a differential specification where the signal is unipolar (no negative voltages are required), high speeds in the range of Mbits/sec are possible and it is very robust to noise; USB is a very common differential interface, but the bandwidth required is larger than the available by most of the embedded tools presented here.

Pattern Generator

A pattern generator can load excitation signals to be fed to a digital system, the same way that a testbench generates excitation signals for a device under test (DUT). Some of the embedded tools allow signal pattern generation.

Devices

In order to be fair to all embedded platforms reviewed, the approach taken in this paper is that students and faculty that have acquired or used a particular embedded tool answered the same set of questions regarding that particular tool. The language used in the questions is informal to try to convey the experience of the student or faculty rather than a formal engineering evaluation of the tool. The questions are the following:

- Make and Model
- What were your original debugging requirements?
- What big piece of lab equipment it substitutes?
- How did you find about it?
- How have been using it? (look above in introduction)
- Price? Is it worth it?
- Would you recommend it to other students?
- Would you recommend it as a substitute/complement for (a) particular lab piece(s) of equipment?
- Cool things about it?
- Any other features not available at university's available equipment?
- Do you use it for School/Personal/Both use?

The list of evaluated devices is the following in no particular order:

- Digilent Electronics Explorer board²
- Digilent Analog Discovery²
- Saleae –Logic 16^5

- Oscium iMSO-1048 •
- Oscium LogiScope⁶
- Seeed Studio DSO Quad³
- Dangerous Prototypes Bus Pirate¹ XMEGA Xprotolab¹⁰ •
- •



User	Computer Engineering Technology faculty
Make and Model	Digilent – Electronics Explorer Board
What were your original	We have been looking for equipment that could replace aging
debugging requirements?	instruments in the lab as well as some equipment that students can
	buy or rent to be used in different courses. The requirements are
	analog and digital signal analysis and generation. Especially serial
	protocols used widely in embedded systems courses and logic
	analyzer capabilities.
What big piece of lab equipment	Oscilloscope, logic analyzer, power supply, function generator,
it substitutes?	multimeter and frequency counter. This has all features listed.
How did you find about it?	During ASEE conference in 2010 I was given one after
	participating in a workshop.
How have been using it?	For everything, lab demonstration, lab debug, senior designs,
	independent projects, the whole spectrum.
Price? Is it worth it?	Academic price \$399. I think it may not be economically feasible
	for students to buy, but the department can buy them and lease to
	students as being done with other boards at a similar price.
Would you recommend it to	This is the mother of all low cost, portable embedded tools, it has
other students?	all the features required and more.
Would you recommend it as a	It is a complement in some cases and in some others it brings
substitute/complement for (a)	modern features not available in the equipment we already have. If
particular lab piece(s) of	we update all lab equipment with state of the art mixed signal
equipment?	oscilloscopes (MSO), then it may just be a complement, but as of
	today it may be more productive. The bandwidth and sample
	frequency on commercial MSOs is a big difference.
Cool things about it?	Everything, it is a really amazing piece of equipment for the price.
8	
Any other features not available	As mentioned before, it brings serial protocol decoding which we
at university's available	currently do not have. Students can save waveforms to complement
equipment?	their reports.
Do you use it for	I use it for preparing laboratory experiments in my office or at
School/Personal/Both use?	home. I personally lend it to students for debugging whenever they
	need it. I also use it for industrial projects and research.



User	Computer Engineering Technology Student
Make and Model	Digilent - Analog Discovery
What were your original	I needed an oscilloscope which was portable to debug embedded
debugging requirements?	systems at home and at school.
What big piece of lab equipment	This device took the place of a storage oscilloscope and logic
it substitutes?	analyzer. Not any type of analyzer, it had to decode I2C protocol
	which most companies would sell to you separately.
How did you find about it?	I saw the big brother of the Analog Explorer being used at the
	university by my professor and started to investigate one for myself.
	I found the model the professor was using to be too expensive for
	my needs. I found its little brother the Analog Discovery which
Harry harry harry a 149	suited my needs.
How have been using it?	I used Analog Explorer to look at timing of code executed in my
Price? Is it worth it?	embedded system as well as troubleshooting I2C reads. Since I am also a student I could obtain this piece of equipment for
Price: Is it worth it?	\$99.00. I would say it is well worth it when a comparable device
	would be \$2,000.00 or more.
Would you recommend it to	Being a teaching assistant in the embedded systems lab, I
other students?	recommended this device to every student I could talk to. Students
other students.	don't have much money to spend but I know they take their
	education seriously and this device would allow learning outside of
	the lab and help test ideas for those budding minds.
Would you recommend it as a	This unit is definitely a substitute for the scope that is present in the
substitute/complement for (a)	lab but could only act as a complement for the logic analyzer since
particular lab piece(s) of	it doesn't support as many bits as the lab equipment. The labs
equipment?	analyzer doesn't support analyzing protocols directly.
Cool things about it?	Most of the integrated instruments may be used simultaneously and
_	have their own display that can be repositioned on the computers
	display. The 5 MHz Bode Plotter is a surprise because it's not
	mentioned in the advertisement on Digilent website. I'm sure you
	can't purchase a Bode Plotter at a price of \$99.00.
Any other features not available	The University's lab doesn't have a Bode Plotter.
at university's available	
equipment?	
Do you use it for	I will use it for school and for my business startup.
School/Personal/Both use?	

User	Computer Engineering Technology Student
Make and Model	Digilent - Analog Discovery
What were your original	Needed a logic analyzer/protocol analyzer that was portable and
debugging requirements?	capable of decoding I^2C
What big piece of lab equipment	This small, portable unit substitutes all of the basic laboratory
it substitutes?	equipment – power supply, oscilloscope, function generator, and
it substitutes.	logic analyzer.
How did you find about it?	I found out about this unit from my Embedded Systems Design Professor. He demonstrated analyzing I ² C protocol in class as a resource for us to troubleshoot our homework assignment. As soon as I saw this device, I knew I had to have something like it. I did some research and found the Saleae Logic16. I compared the two and found that the Digilent Analog Discovery does a lot more for only a third of the cost for students.
How have been using it?	I have used this unit to decode the I^2C bus in my current side project, a magnetic card swipe emulator.
Price? Is it worth it?	The price of the Analog Discovery is \$99 for students or \$199 for anyone. I think this unit is worth a lot more than \$99, so it is a great deal for students. It functions as all of the basic laboratory equipment and is portable. All you need is a laptop to run the WaveForms software.
Would you recommend it to other students?	Yes, I would recommend this product to other students as it is a very useful tool in both analog and digital design/testing. The price of this portable unit is only a fraction of the cost of the laboratory equipment it substitutes and this unit is perfect for labs/side projects.
Would you recommend it as a	I would recommend this unit as a portable substitute for a basic 5V
substitute/complement for (a)	power supply, oscilloscope, function generator, and logic analyzer.
particular lab piece(s) of equipment?	
Cool things about it?	 Portable 5V power supply 16 channels of discrete I/O 2 channel oscilloscope Can save screenshots for use in reports/documentation Inexpensive
Any other features not available	All of the features are available on the university's available
at university's available equipment?	equipment; however, portability is a key advantage.
Do you use it for	I use this unit for both school and personal use.
School/Personal/Both use?	

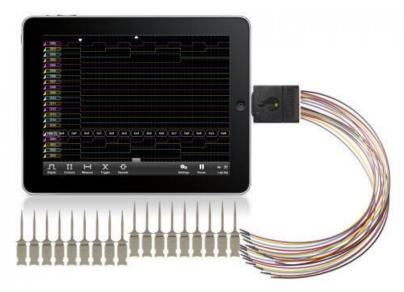


Ugan	Electric Machanical Engineering Technology student
User	Electro-Mechanical Engineering Technology student
Make and Model	Saleae Logic 16
What were your original	The original debugging requirements for the project were to
debugging requirements?	determine how a UART library was creating a separate module to
	be non-responsive.
What big piece of lab equipment	The Saleae Logic 16, replaces both the oscilloscope, logic analyzer
it substitutes?	and protocol analyzer. The Logic 16 has the capability to sample at
	50 MHz, and display waveforms in a graphical manner in order to
	analyze the result of certain hardware and software interaction. It is
	easier than an oscilloscope to setup, and far simpler than a logic
	analyzer.
How did you find about it?	I found the Saleae Logic 16, on Sparkfun electronics.
	I have been using it as both an oscilloscope, LA, and a protocol
How have been using it?	
	analyzer.
Price? Is it worth it?	\$300, it has been worth every penny.
Would you recommend it to	I would absolutely recommend it to other students who are working
other students?	on complex electronics projects and need a single tool to do a
	variety of tasks.
Would you recommend it as a	I would not use the Logic 16 to replace any equipment if I had it
substitute/complement for (a)	available. The Logic 16 has been perfect for owning only one piece
particular lab piece(s) of	of equipment.
equipment?	
Cool things about it?	Great interface that allows viewing 16 simultaneous channels of
	data for over 200 seconds of history.
Any other features not available	,
at university's available	
equipment?	
Do you use it for	I use this for school and personal use.
School/Personal/Both use?	х.

User	Mechanical Engineering MSc student
Make and Model	Saleae Logic 16
What were your original	During the initial stages of development problems were discovered
debugging requirements?	on both an I2C bus as well as in a serial bus. Most requirements
	involved one or two serial communication buses with up to five
	additional digital logic lines.
What big piece of lab equipment	Logic analyzer with over 50 channels and giga-sample hold
it substitutes?	capabilities with a cost well over \$10,000.
How did you find about it?	The device was discovered through suggestions found on Internet
	sites such as Spark Fun and Hack a Day. The final purchase was
	made from Spark Fun.
How have been using it?	Most of the use has been in industrial applications or in hardware
	development for graduate school.
Price? Is it worth it?	\$400.00 Absolutely worth it!
Would you recommend it to	After using this piece of equipment I would highly recommend it to
other students?	any student or professional who performs development or
	debugging on embedded systems. This recommendation also
	applies to educational instructions as well.
Would you recommend it as a	This device allows students to skip the 'degree in advanced
substitute/complement for (a)	triggering' needed to run equipment like the Logic Analyzer
particular lab piece(s) of	analyzes and allows them to focus on learning the actual course
equipment?	work. While this doesn't provide the 20+channel hardware and
	extremely high speed of larger devices; this is recommended for
	any one that doesn't have these specific requirements.
Cool things about it?	Fantastic user interface, simple to us with a rich feature set. Support
	for apple is a huge plus.
	Excellent sample and hold capability for the price range. Portable
	and durable!
Any other features not available	No additional features but this device includes only what is
at university's available	necessary, this makes the device far more useful than the larger
equipment?	bulkier lab versions.
Do you use it for	I have used it mainly for personal use, however I wish it were
School/Personal/Both use?	available to me when taking classes as a student.

A.EV 0.200 Tes	TIBRY Sta	

User	Computer Engineering Technology faculty
Make and Model	Oscium – iMSO-104
What were your original	A portable oscilloscope with basic logic analysis.
debugging requirements?	
What big piece of lab equipment	A portable digital oscilloscope.
it substitutes?	
How did you find about it?	Websites and embedded systems magazines.
How have been using it?	To prepare for lecture and/or labs, especially for pulse width
	modulation signals.
Price? Is it worth it?	The list price is \$297.99. Yes, it is worth it, since it can be used with
	any generation iPhone and iPad, very convenient to carry around.
Would you recommend it to	Yes, if they already have an iPhone or iPad and require portability
other students?	(e.g. working a project in their car).
Would you recommend it as a	The bandwidth is quite limited but to work at home/projects or on
substitute/complement for (a)	the go is good.
particular lab piece(s) of	
equipment?	
Cool things about it?	Everything, it is a very neat and compact solution to debug
	applications in the field.
Any other features not available	It has an FFT capability which is extremely useful for filter design
at university's available	and to detect non desired frequencies in the analyzed signal.
equipment?	
Do you use it for	Both.
School/Personal/Both use?	




User	Computer Engineering Technology professor
Make and Model	Oscium - Logiscope
What were your original	A logic analyzer with serial protocol decoding, especially UART,
debugging requirements?	I2C and SPI.
What big piece of lab equipment	A logic analyzer.
it substitutes?	
How did you find about it?	Websites and embedded systems magazines.
How have been using it?	To prepare lectures and laboratories both at my office and at home,
	for projects where it is difficult to bring a big piece of equipment.
Price? Is it worth it?	List price \$389.99. If you already have an iPhone and/or iPad and
	require quick access to data analysis or serial protocol decoding,
	yes it is worth it. If you are traveling or consulting is ideal.
Would you recommend it to	Yes, it is a nice piece of equipment with many capabilities.
other students?	
Would you recommend it as a	Not for a full equipped lab, but in our case we do not have serial
substitute/complement for (a)	decoding capabilities and could be very useful.
particular lab piece(s) of	
equipment?	
Cool things about it?	Size, convenience, resolution, triggering capabilities.
Any other features not available	The serial protocol decoding is a feature we currently do not have.
at university's available	An equivalent MSO will be no less than \$3K to bring these
equipment?	capabilities to the lab.
Do you use it for	Both.
School/Personal/Both use?	




User	Computer Engineering Technology student
Make and Model	Seeed Studio - DSO Quad
What were your original	Needed a portable oscilloscope for class and side projects for when
debugging requirements?	access to the lab wasn't available.
	This small handheld unit substitutes an oscilloscope, function
What big piece of lab equipment it substitutes?	
It substitutes?	generator, and has basic logic analyzer functionality with an
	installed app. One day I was researching online for a side project and saw
How did you find about it?	someone using the Seeed Studio DSO Nano V2 in a photograph. At
	the time, I didn't even know they made portable oscilloscopes,
	inexpensive ones at least. I didn't know the model when I saw the
	photograph, but I immediately began searching the web until I
	found it. When I made it to the Seeed Studio website, I found the
	DSO Quad which is a four channel, updated version.
How have been using it?	I have used this portable unit for many different purposes. The
now have been using it:	main functionality of the unit, with its base firmware, is an
	oscilloscope and function generator. However, additional apps can
	be installed on the unit. I have installed a simple logic analyzer app
	and a frequency response app. I have used the logic analyzer app
	for simple I^2C debugging.
Price? Is it worth it?	The price of the DSO Quad (4 channel) is \$199, or \$219 for the
Trice: Is it worth it:	aluminum alloy version. The DSO Nano V2, a two channel
	version, is also available for \$89. I definitely think both of these
	units are worth the price, depending on your requirements.
Would you recommend it to	Yes, I would recommend this product to other students as it is a
other students?	very useful tool in both analog and digital design/testing. The price
other students:	of this portable unit is only a fraction of the cost of a regular
	desktop oscilloscope and this unit is perfect for labs/side projects.
Would you recommend it as a	I would recommend this unit as a portable substitute for a basic
substitute/complement for (a)	oscilloscope, function generator, and simple logic analyzer or
particular lab piece(s) of	frequency response curve generator.
equipment?	nequency response curve generator.
Cool things about it?	• Portable
8	 Rechargeable batteries via USB
	 Completely open source
	 Can install user applications
	- Can instant user applications

	 Can save screenshots for use in reports/documentation Inexpensive
Any other features not available at university's available equipment?	All of the features are available on the university's available equipment; however, portability is a key advantage.
Do you use it for School/Personal/Both use?	I use this unit for both school and personal use.



User	Computer Engineering Technology professor
Make and Model	Dangerous Prototypes – Bus Pirate
What were your original	Decode and reverse engineer serial transmissions.
debugging requirements?	
What big piece of lab equipment	Mixed Signal Oscilloscope with serial protocol decoder or logic
it substitutes?	analyzer with serial decoding.
How did you find about it?	Through students word of mouth.
How have been using it?	We have been using to decode UART, I2C and SPI signals.
Price? Is it worth it?	\$27.15. Yes it is a great inexpensive tool.
Would you recommend it to	Yes, for the price, every student could afford one for their toolbox
other students?	for the price of one dinner.
Would you recommend it as a	Not as replacement but as complement to the oscilloscope/logic-
substitute/complement for (a)	analyzer.
particular lab piece(s) of	
equipment?	
Cool things about it?	Low bandwidth logic analyzer, USB to serial, serial protocol
	decoder and scriptable in perl or python.
Any other features not available	Serial protocol decoder
at university's available	
equipment?	
Do you use it for	For Both.
School/Personal/Both use?	



User	Electrical Engineering MSc student and GRA
Make and Model	XMEGA Xprotolab
	A robust tool for debugging I2C.
What were your original	A fooust tool for debugging 12C.
debugging requirements?	The Locie Andrews en en en en in Minedeine 1 en illeren e
What big piece of lab equipment it substitutes?	The Logic Analyzer or an expensive Mixed signal oscilloscope.
How did you find about it?	At the gabotronics stall at The World Makerfaire NYC.
How have been using it?	I have used it with the raspberry PI and Arduino, while interfacing with PMOD TEMP2, I2C temperature sensor from Digilent, I2C controlled RGB led from MBLINK and to interface ADJD-S311- CR999 based color sensor from Sparkfun.
Price? Is it worth it?	For \$50 I think it is worth, compared to other alternatives sold at \$100 to \$200.
Would you recommend it to other students?	Yes, I would definitely recommend it to anyone looking for a really cost efficient oscilloscope and logic analyzer.
Would you recommend it as a substitute/complement for (a) particular lab piece(s) of equipment?	The accuracy and scope of use, is quite limited compared to lab equipment, with a limited 3.3 volt voltage input limit on the digital lines, to slow sampling rates like 2 MSPS and a 1" screen, it can never replace the lab equipment but can be used by students and hobbyist, running on a low budget.
Cool things about it?	The Xprotolab decodes the various protocol messages and prints out the hex values on its tiny screen. The Xprotolab logic analyzer has two modes, The waveform mode, that shows you the waveforms, that helps to confirm the proper hardware functioning of the device, and the data view that gets rid of all the wave forms and prints the data in the order it is received. This helped me to see if the device is receiving the right data and analyses the various responses the device is sending. The protocol sniffer in the Xprotolab supports UART, SPI and I2C with a buffer size of 256bytes working at 2MSPS. The logic analyzer supports up to 8 digital channels. The Xprotolab runs on an ATMEL XMEGA32A3, with a tiny 1", 128x64 pixel display with 4 tactile switches and USB connectivity with Windows and Android. The Oscilloscope has a much higher voltage range of -14V to +20V with an analog Bandwidth of 200kHz, taking up to 2 mega samples per second.Another Handy feature of the Xprotolab is the AWG, this is very useful since the Xprotolab fits on any bread board, it can be used as a signal generator, or a variable voltage source. With an Analog Bandwidth

Any other features not available at university's available equipment?	of 44.1kHZ with a conversion rate of 1MSPS (8 bit resolution). This Xprotolab comes with and FFT tool that can display the FFT of your input at the analog channels.It also comes with a free open- source PC/Android software that can be used to connect the Xprotolab with a PC and/or Android phone. This software can be used to change modes make measurements and capture waveforms. The data view mode of the Xprotolab is not something I have seen on any logic analyzer, in most logic scopes it becomes hard to scroll through the waveforms and read data, a simple text console displaying I2C data in the order it is received is a very handy
	feature.
Do you use it for	I use it for school and Personal projects.
School/Personal/Both use?	

Conclusions

While this is by far an extensive list of *embedded tools you wish you had while growing up*, this is just a small sample of the boards that both students and faculty have been using to either complement or substitute equipment in the lab as well as to work at home and projects outside school. When the faculty author was growing and working in industry, the devices used to debug embedded systems were in the range of tens of thousands of dollars and only by working in a big to medium size company, you had access to these tools. For working on independent projects or consulting, it was impossible to have the same level of tools students have available these days. Five years ago we were still programming devices and letting them run until they crashed and then we had to scratch our heads and figure out what was the reason for failure unless you had access to high end equipment in the lab.

So what is the take on this paper, we need to listen to our students and be close to them. They will find the right tool for the right task at the right price. Especially those motivated students that take the initiative to solve problems without relying on a university or faculty to solve these for them. Students could think in applications that faculty and university cannot plan ahead since they do not exist yet. While students should follow a curriculum to be able to be trained to join industry, the curriculum should as well adapt to students and the needs of the market . Which one is the best embedded tool? The answer is: "it depends what you want to use it for, what equipment you do not have available, where do you want to work and what your budget is.

Bibliography

- 1 'Bus Pirate V3.6 Universal Serial Interface', (2013).
- 2 'Digilent Inc. Digital Design Engineer's Source'.
- 3 'Dso Quad Aluminium Alloy Black', (2013).
- 4 Brian Fuller, 'Disruption in the Engineering Classroom', 2013 (2013).
- 5 'Introducing Saleae Logic16. Flexible Sample Rates, Lots of Channels', (2013).
- 6 'Logic Analyzer for Ipad', (2013).
- 7 Kathleen Meehan, 'Why Engineering Students Need a Virtual Lab Bench', 2013 (2013).
- 8 'Mixed Signal Oscilloscope for Iphone, Ipad', (2013).
- 9 D. Siewiorek, 'Generation Smartphone', *Spectrum, IEEE*, 49 (2012), 54-58.
- 10 'Xmega Xprotolab | Development Boards | Gabotronics', (2013).